

Hesi Soil Fertilisers and Boosters

Plant cultivation in a soil substrate differs from hydroponic systems in many points. Soil holds water and nutrients longer and enriches unused materials itself. That is why Hesi fertiliser is free of ballast materials and rich in organic fertiliser, so that the planting soil is barely affected.





Hesi Fertiliser for Soil

Hesi TNT Complex NPK fertiliser for the growth period.



Hesi Bloom Complex NPK fertiliser for the flowering phase.



Hesi Phosphorus Plus PK fertiliser and to boost flowering.

Watering and fertilising frequencies:

Water only as frequently as your plants really need it. The need of water and therefore of fertiliser depends on the size of the pots and sort and size of the plants.

Add fertiliser 1-2 times per week.





Hesi Root ComplexPlant starter and elixir for plants under stress. For young plants: 1-2 times a week until the plants grow well. In case of stress: 1-2 times.



Hesi PowerZyme - Enzyme extract for a clean and oxygen-rich plant medium. Use 1-2 times a week.




Hesi SuperVitconcentrated mix of vitamins and amino acids. Apply regularly.



Hesi Boost activates flowering and plant fruit ripening. Apply once at the beginning of the flowering phase.

Apply 1-2 perweek during blossoming.



Hesi Coco Fertilisers and Boosters

Coco substrate is used both in pot cultivation and in hydroponic systems. Coco is neutral, but can hold different minerals such as calcium. Hesi Coco fertilisers have been adapted for this.



Hesi Fertiliser for Coco

Hesi TNT Complex NPK fertiliser for the growth period.



Hesi Coco NPK fertiliser for the flowering phase.



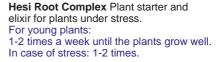
Hesi PK 13/14 PK fertiliser and to boost flowering.

Watering and fertilising frequencies:

Water only as frequently as your plants really need it. The need of water and therefore of fertiliser, depends on the sort and size of the plants and the size of the pots.

Use fertiliser with each watering.





Hesi Boosters



Hesi PowerZyme - Enzyme extract for a clean and oxygen-rich plant medium. Use 1-2 times a week.




Hesi SuperVit concentrated mix of vitamins and amino acids. Apply regularly.



Hesi Boost activates flowering and plant fruit ripening. Apply once at the beginning of the flowering phase. Apply 1-2 per week during blossoming.







Hesi Hydro Fertilisers and Boosters

Hydroponic fertilisers immediately provide all the necessary nutrients in the correct concentration to the irrigation water so that the nutrients can be absorbed immediately and sufficiently when passing along the roots.





Hesi Fertiliser for Hydro

Hesi Hydro Growth NPK fertiliser for the growth period.



Hesi Hydro Bloom NPK fertiliserfor the flowering phase.



Hesi PK 13/14 PK fertiliser and to boost flowering.

Watering and fertilising frequencies:

Water only as frequently as your plants really need it. The need of water and therefore of fertiliser, depends on the sort and size of the plants.

Use fertiliser with each watering.





Hesi Root ComplexPlant starter and elixir for plants under stress. For young plants: 1-2 times a week until the plants grow well. In case of stress: 1-2 times.



Hesi PowerZyme - Enzyme extract for a clean and oxygen-rich plant medium. Use 1-2 times a week.



Hesi SuperVit concentrated mix of vitamins and amino acids. Apply regularly.



Hesi Boost activates flowering and plant fruit ripening. Apply once at the beginning of the flowering phase.

Apply 1-2 perweek during blossoming.